# Insignia Hatchback, Saloon and Sports Tourer



# INSIGNIA

# Discover the new Vauxhall Insignia.

Insignia is the new name on a totally new car from Vauxhall. With its dynamic design and innovative technology throughout, new Insignia takes Vauxhall's design language to the next dimension. Discover what it can do for you.

The vehicles illustrated may not necessarily represent the correct UK specification and not all of the features described are available on every model.



# A bold new identity.

Muscular but curvaceous. Smooth yet sculpted. The bold new grille and a flowing, coupé-like silhouette – for both saloon and hatchback – are set off by unique signature lights and new-style badging.

# A dynamic new drive.

New Insignia is built for a dynamic drive. With technology that can adapt chassis response to changing driving situations. Engine power and efficiency is a given.



# A stunning interpretation.

Same bold identity and stimulating driving experience. Infused with innovation and forward-thinking technology. The sleek new Insignia Sports Tourer perfectly complements its dynamic hatchback and saloon counterparts.



# A premium feel.

New levels of interior style and quality. With obsessive attention to detail and intuitive ergonomics that put you in total control.



# A total comfort zone.

Space and comfort for every passenger. Smart features, high quality materials and premium interior décor for ultimate style.



# Innovative technology.

New Insignia is designed to make life easier with innovative technology that can turn the everyday into the extraordinary. Intelligent lighting for different conditions. A driving feel to suit your mood. Maximum traction whatever the conditions. Speed limit and lane change reminders. There's a lot to discover.



# Body language.

The same design language and technical precision, but a totally unique look. With a wrap-around tailgate, roof spoiler and flexible interior space, the new Insignia Sports Tourer has a lot to say about modern life and how we make it happen.





**Sports Tourer** takes new Insignia's dynamic looks to a new dimension, with innovative use of space throughout. A deep opening, wrap-around tailgate and low loading height make it easy to use. FlexOrganiser® technology and a power tailgate on SE and Elite models extend versatility and use of loadspace capabilities.

Exterior dimensions mm (inches)	Hatchback and Saloon	Sports Tourer
Length	4830 (190.1)	4908 (193.2)
Width excluding door mirrors	1856 (73.0)	1856 (73.0)
Width including door mirrors	2084 (82.0)	2084 (82.0)
Height	1498 (59.0)	1520 (59.8)
Wheelbase	2737 (107.7)	2737 (107.7)
Front overhang	1015 (40.0)	1015 (40.0)
Rear overhang	1078 (42.4)	1156 (45.5)

Load capacities* litres (cu.ft.)	Hatchback	Saloon	Sports Tourer
Load volume (minimum)**	520 (18.4)	490 (17.3)	tbc
Load volume (maximum)	1463 (51.6) <sup>†</sup>	1010 (35.7)††	tbc

\* = Measured using the ECIE method. \*\* = Under luggage cover - rear seats up. † = To roof - rear seats folded. †† = To upper edge of front seat back - rear seats folded. tbc = to be confirmed.







**Pedestrian area light (up to 20 mph).** Wider spread of light (an extra eight degrees left and right) illuminates potential hazards.



**Town light (20 – 35 mph).** Wider and lower spread of light. Activated by vehicle speed together with street lighting.



**Country road light (30 – 60 mph).** Wider spread and brighter light than normal low beam. Longer illumination of own lane.



**Motorway light (over 60 mph).** 140 metre range, higher and brighter than normal low beam without dazzle.



Adverse weather light (up to 45 mph). Wiper or rain sensor activated for better vision in bad weather conditions.



**High beam with assist (any speed).** Automatically switches from high to low beam as it detects oncoming or preceding vehicles.



**Dynamic curve light (any speed).** Activated by steering angle and speed, the headlights swivel up to 15 degrees into the curve.



Static cornering light (up to 25 mph, also when reversing). Throws light 90 degrees left or right for enhanced lateral vision.



LED Daytime running light. Increases your visibility to other road users without increasing fuel consumption (unlike low beam).



**Intelligent Adaptive Forward Lighting (AFL).** New Insignia's Intelligent AFL headlights change their pattern to suit the location and the weather. Sensing where you need the light most, they can even help you see around corners. And if something is coming the other way, they dip automatically.





Sport or Tour? The touch of a button changes the whole driving dynamics to taut sporting excitement or relaxed long distance cruising.

WATERR

MORINE

The FlexRide (Adaptive Stability Technology) system responds instantly to data collected from every chassis and drive component. Continuous Damping Control, which adjusts the damper settings in real time, four-channel Anti-lock Braking System with electronic brakeforce distribution, traction control and Electronic Stability Programme (ESP) – all communicate with each other continuously. FlexRide simply combines all the elements for the chosen driving mode.

When you select Sport mode, new Insignia sharpens the speedsensitive steering response, throttle input and automatic transmission (when fitted), and stiffens the dampers to ensure optimum road contact. On some models the system even allows you to programme which of the above functions you want more 'sporty' via an on-screen menu and the instrument lighting changes from white to red.

When you select Tour mode the system adjusts the damper settings to further enhance new Insignia's ride comfort. Ideal for long distance motorway journeys.

FlexRide comes as standard on some models and is available as an optional extra on others.



-9

FlexRide (Adaptive Stability Technology). Choose a new Insignia with FlexRide, and the driving feel can be changed to match your mood. Select Sport mode for a more dynamic, responsive drive. Or Tour mode for a smoother, more relaxed set-up.

(Ce ji

Fuel Range 🤶

The advantages begin when you pull away, all four wheels are engaged for stable acceleration with maximum grip. In normal driving, the power is split 95% front: 5% rear, but under acceleration the system automatically diverts more power to the rear wheels for maximum traction before gradually moving power back towards the front wheels.

With the Sport button depressed the system apportions more power to the rear wheels in a 40% front 60% rear split to give an even more sporting feel.

The electronic Limited Slip Differential (eLSD) fitted to the rear of SRi models offers even more benefits for the enthusiastic driver. By sensing which rear wheel has the most grip, eLSD can transfer more torque to the wheel most able to utilise it. Up to 50% of the rear axle torque can be transferred between the rear wheels, increasing stability during high speed lane changes and providing more traction when accelerating out of corners.



Adaptive 4X4 with FlexRide. Specify the Adaptive 4X4 – permanent fourwheel drive – system with FlexRide and your new Insignia will automatically distribute drive from the front to the rear wheels as conditions demand. The result? Maximum traction for smooth, strong acceleration, outstanding driving dynamics and more stability in cornering. Press the Sport button and it distributes additional drive torque to the rear wheels for an even more dynamic feel.

25

Lane Departure Warning

New Insignia's innovative Traffic Sign Memory System recognises speed limit and no overtaking road signs, presenting them on the main display. If you select the speed limit function on the multifunction trip menu, the scanned speed limit is shown permanently until the next sign is recorded. If nothing is recognised, a simple dash will be displayed. Push the speed limit button on the steering wheel and the limit is displayed for just a few seconds.

The Lane Departure Warning uses the Front Camera System to recognise lane marking lines and emits an audible warning if the vehicle leaves its lane unintentionally (ie. without you indicating), preventing potential accidents and reminding you of inattention or tiredness. Both systems can be deactivated via the facia switch.

27



**Front Camera System\*.** Select the Front Camera System and new Insignia will read the speed limit signs and display a reminder on the facia, helping you keep safe and legal. Leave your lane without a signal, and it can also warn you – just in case you're tired or simply not paying attention.

Insignia SE

\*Available 2009.



29

New Insignia's front seats offer incredible comfort and support, with manual or electric operation. There's a huge range of adjustment, not just for seat travel and recline, but height and lumbar adjustment too – allowing all drivers and passengers to find their ideal seating position. Select the optional leather seats on SRi models and comfort is taken to a whole new dimension with perforated leather and an integrated heating and ventilation system for the driver's seat.

The new ergonomic sports seats (standard on SRi) feature improved tilt adjustment, 4-way power lumbar support and ergonomic seat contours, including excellent side support. An adjustable seat extension cushion, extending by up to 60 millimetres, also adds superior thigh support for taller drivers. No wonder it has been awarded a coveted seal of approval from AGR, an independent panel of German doctors and ergonomics experts. The AGR seal is only awarded to ergonomic products that comply with strict medical requirements; in this case, a scientifically proven new Insignia seat that effectively helps prevent the back pain and tension suffered by some car occupants.



Climate control is a major factor for new Insignia interior comfort. Models featuring single-zone electronic climate control provide constant control of the atmosphere inside the car, with both front and rear air outlets optimised for maximum efficiency and noise reduction. The dual-zone system on Elite models also features individual temperature control between driver and front passenger.

# Examine every Insignia.

New Insignia launches with hatchback and saloon variants followed by Sports Tourer versions in Spring 2009. All three body styles will be available in a choice of five different trim levels – S, Exclusiv, SRi, SE and Elite – each carefully specified to create its own definition of new Insignia's character.



## **Insignia S** Hatchback | Saloon | Sports Tourer

New Insignia style complete with an impressive level of equipment.

## Standard features include:

- Driver's and front passenger's airbags
- Front seat side-impact airbags
- Full-size curtain airbags
- Electronic Stability Programme (ESP)
  Active-safety front seat head restraints
  Air conditioning
- 16-inch steel wheels with flush covers and 215/60 R 16 tyres
- Electric height-adjustable driver's seat
- Electric four-way lumbar adjustment on driver's seat
- 60/40 split-folding rear seat
- Retractable luggage compartment cover (Sports Tourer)
- Leather-covered steering wheel
- Cruise control
- Trip computer
- Automatic lighting control
- Electrically operated front windows
- Electrically adjustable/heated door mirrors
- Reach- and rake-adjustable steering column
- Remote control security alarm
- Remote control central deadlocking
- Black roof rails (Sports Tourer)
- CD player with MP3 format/stereo radio (CD 300)
- Steering wheel mounted audio controls

Engi avail	ne lability	Insu groups	rance (ABI)
_		20	50
	5v VVT	7E	16E
2.001	DTi 16v (130PS)	8E	18E



# Insignia Exclusiv Hatchback | Saloon | Sports Tourer

A well equipped model with added style, comfort and convenience.

Additional features over and above S models:

- Single-zone electronic climate control
- 17-inch Structure wheels with 225/55 R 17 ultra-low profile tyres
- Chrome-effect exterior window surround
- 60/40 split-folding rear seat with load-through facility
- Front centre armrest with storage facility
- Interior ambient lighting
- Illuminated vanity mirrors
- Front seat back storage pockets
- Rear seat drinks holders
- Centre rear seat head restraint
- Front map reading lights
- Two rear reading lights
- Silver-effect roof rails (Sports Tourer)
- 12-volt auxiliary power socket in luggage compartment (Sports Tourer)
- Under-floor storage areas in luggage compartment (Sports Tourer)

Engine availability	Insur groups (	
	20	50
1.8i 16v VVT	7E	16E
2.0CDTi 16v (130PS)	8E	18E
2.0CDTi 16v (160PS)	9E	21E

33

Model illustrated features CDC 400 audio unit, optional at extra cost.

# Insignia SRi Hatchback | Saloon | Sports Tourer

Genuine sporting credentials – seats, pedals, instruments and a lowered chassis.

Additional features over and above Exclusiv models: • 18-inch alloy wheels with 245/45 R 18 ultra-low profile tyres • Lowered and uprated sports suspension • Aluminium pedals • Sports instruments • Leather-covered sports steering wheel • Front fog lights

- Visible exhaust tailpipe
  Ergonomic sports front seats with extendable seat cushion
- Electrically operated rear windows
- Dark-tinted glass excludes windscreen and front door windows (Sports Tourer)
- FlexRide (Adaptive Stability Technology)

   standard on 2.0i 16v Turbo (optional on other models)

20	50
8E	16E
14E	26E
14E	26E
8E	19E
10E	22E
	8E 14E 14E 8E

Model illustrated features satellite navigation system, optional at extra cost.

# Insignia SE Hatchback | Saloon | Sports Tourer

High-tech features and incredible levels of standard equipment.

With the second second

. .......

SE

35

Additional features over and above Exclusiv models:

- 18-inch alloy wheels with 245/45 R 18 ultra-low profile tyres
- Electronic parking brake with Hill Start Assist (HSA)
- Electric height-adjustable passenger's seat
- Electric four-way lumbar adjustment on passenger's seat
- Rain-sensitive windscreen wipers
- Electrically operated rear windows
- Visible exhaust tailpipe
- Integral six-disc CD autochanger with MP3 format (CDC 400)
- Stereo radio with DAB
- FlexRide (Adaptive Stability Technology) – standard on 2.0i 16v Turbo (optional on other models)
- Power tailgate (Sports Tourer)
- Dark-tinted glass excludes windscreen and front door windows (Sports Tourer)

Engine availability	Insur groups (	
	20	50
1.8i 16v VVT	8E	17E
2.0i 16v Turbo	14E	26E
2.0i 16v Turbo 4X4	14E	26E
2.0CDTi 16v (130PS)	9E	19E
2.0CDTi 16v (160PS)	10E	22E

Model illustrated features satellite navigation system and automatic transmission, optional at extra cost. Please note: Beige seat trim not available on SE models until Spring 2009.



37

Insignia Elite Hatchback | Saloon | Sports Tourer

Ultimate Insignia – leather seat trim, and features you simply can't get elsewhere.

Additional features over and above SE models:

- Dual-zone electronic climate control with heat-reflective windscreen and humidity sensor
- Front and rear parking distance sensors
- Front fog lights
- Intelligent AFL with high-pressure headlight washers
- Dynamic headlight beam levelling
- Leather trim with heated front seats
- Eight-way electrically adjustable driver's seat
- Electrically foldable electro-chromatic door mirrors

 FlexRide (Adaptive Stability Technology)

 standard on 2.0i 16v Turbo/2.8i V6 (optional on other models)

Engine	Insurance						
availability	groups	(ABI)					
	20	50					
1.8i 16v VVT	8E	17E					
2.0i 16v Turbo	14E	27E					
2.0i 16v Turbo 4X4	14E	27E					
2.8i V6 24v Turbo 4X4 auto	) 15E	32E					
2.0CDTi 16v (160PS)	11E	23E					

Model illustrated features satellite navigation system and automatic transmission, optional at extra cost.

		where where		econne mili e			
Model	S	Exclusiv	S	Ri	SE	E	lite
Trim name	Labyrinth cloth	Dune cloth	Vitesse cloth	Siena perforated Leather*	Avenue cloth/Morrocana	Siena	Leather
Trim colour	Black	Black	Black	Black	Black	Black	Beige
Solid body colour							
Olympic White	•	•	•	•	•	•	
Two-coat metallic body colours*							
Technical Grey	•	•	•	•	0	o	•
Sovereign Silver	•	•	•	•	•	•	
Metro Blue	•	•	•	•	•	•	o
Silver Lightning	•	•	•	•	•	•	0
Two-coat pearlescent body colours							
Black Sapphire	•	•	•	•	•	•	0
Panacotta	•	•	•	•	•	•	
Pomegranate Red	•	•	•	•	•	•	0
Myth Green	•	•	•	•	•	•	0

• = Standard trim colour. - = Not available. • = No-cost option. \* = Optional at extra cost.

Due to the limitations of the printing process the colours reproduced may vary slightly from the actual paint colour or trim material. As a result they should be used as a guide only.



Olympic White - Solid



Sovereign Silver – Metallic



Silver Lightning – Metallic



Panacotta - Pearlescent



Technical Grey – Metallic



Metro Blue – Metallic



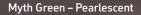
Black Sapphire – Pearlescent



Pomegranate Red – Pearlescent

A generous range of contemporary colours and trims all worthy of new Insignia's premium style and quality.






# Standard wheels and tyres:



16-inch steel wheels with flush cover 215/60 R 16 tyres.

Optional wheels and tyres (at extra cost):



17-inch Structure wheels 225/55 R 17 tyres.

# SRI

18-inch 5-twinspoke alloy wheels 245/45 R 18 tyres.

SE and Elite




18-inch 13-spoke alloy wheels 245/45 R 18 tyres.




17-inch 7-spoke alloy wheels 225/55 R 17 tyres.



18-inch 7-twinspoke alloy wheels 245/45 R 18 tyres.



20-inch 5-twinspoke alloy wheels 245/35 R 20 tyres.



19-inch 10-spoke alloy wheels 245/40 R 19 tyres.



# Powerful and efficient:

New Insignia engines provide the power you want, the fuel efficiency you need and the low emissions we all appreciate. There are three efficient petrol engines – the high-tech 1.8i 16v VVT 140PS, with variable intake and double variable cam phasing, a 2.0i 16v Turbo at 220PS and a smooth 2.8i V6 24v automatic with 260PS.

And you can choose between two new, common-rail 2.0 litre direct-injection diesels – 130PS and 160PS. All five engines are Euro 5 compliant, all come with six-speed transmissions – manual or automatic.

Engine	1.8i 16v VVT	2.0i 16v Turbo	2.8i V6 24v Turbo	2.0CDTi 16v (130PS)	2.0CDTi 16v (160PS)
Fuel type	Petrol	Petrol	Petrol	Diesel	Diesel
Capacity cc	1796	1998	2792	1956	1956
Maximum Power PS (kW) @ rpm	140 (103) @ 6300	220 (162) @ 5300	260 (191) @ 5500	130 (96) @ 4000	160 (118) @ 4000
Maximum Torque Nm @ rpm	175 @ 3800	350 @ 2000-4000	350 @ 1900-4500	300 @ 1750-2500	350 @ 1750-2500
Emission compliance	Euro 5	Euro 5	Euro 5	Euro 5	Euro 5

# Saloon/hatchback

Fuel economy mpg (litres/100km)													
6-speed transmission	manual	manual		automatic		automatic	manual	automatic		manual	automatic		
Model	saloon/ hatchback	saloon	hatchback	4X4	saloon/ hatchback	4X4	saloon/ hatchback 4X4	saloon/ hatchback	saloon	hatchback	saloon/ hatchback	saloon	hatchback
Urban driving	25.9 (10.9)	22.4 (12.6)	22.2 (12.7)	21.7 (13.0)	20.2 (14.0)	19.8 (14.3)	15.8 (17.9)	37.2 (7.6)	30.7 (9.2)	30.4 (9.3)	37.2 (7.6)	30.7 (9.2)	30.4 (9.3)
Extra-urban driving	47.1 (6.0)	42.2 (6.7)	42.2 (6.7)	40.4 (7.0)	40.4 (7.0)	39.2 (7.2)	35.8 (7.9)	58.9 (4.8)	54.3 (5.2)	53.3 (5.3)	58.9 (4.8)	54.3 (5.2)	53.3 (5.3)
Combined figure	36.2 (7.8)	31.7 (8.9)	31.7 (8.9)	30.7 (9.2)	29.4 (9.6)	28.8 (9.8)	24.4 (11.6)	48.7 (5.8)	42.2 (6.7)	41.5 (6.8)	48.7 (5.8)	42.2 (6.7)	41.5 (6.8)
CO <sub>2</sub> emissions g/km	184	208	209	215	225	229	272	154	177	179	154	177	179

## Sports Tourer\*

Engine	1.8i 16v VVT					2.8i V6 24v Turbo	2.0CDTi 10	6v (130PS)	2.0CDTi 16v (160PS)	
Fuel economy mpg (litres/100km)										
6-speed transmission	manual	l manual automatic			automatic	manual	automatic	manual	automatic	
Model	Sports Tourer	Sports Tourer	Sports Tourer 4X4	Sports Tourer	Sports Tourer 4X4	Sports Tourer 4X4	Sports Tourer	Sports Tourer	Sports Tourer	Sports Tourer
Urban driving	25.7 (11.0)	22.2 (12.7)	21.6 (13.1)	20.0 (14.1)	19.6 (14.4)	15.7 (18.0)	36.7 (7.7)	30.4 (9.3)	36.7 (7.7)	30.4 (9.3)
Extra-urban driving	46.3 (6.1)	41.5 (6.8)	39.8 (7.1)	39.8 (7.1)	39.2 (7.2)	35.3 (8.0)	57.6 (4.9)	53.3 (5.3)	57.6 (4.9)	53.3 (5.3)
Combined figure	35.8 (7.9)	31.4 (9.0)	30.4 (9.3)	29.1 (9.7)	28.8 (9.8)	24.1 (11.7)	47.9 (5.9)	40.9 (6.9)	47.9 (5.9)	40.9 (6.9)
CO <sub>2</sub> emissions g/km	186	211	219	227	231	275	157	183	157	183

\*Provisional data.

100

# Trust Vauxhall

## Protecting the environment

Vauxhall's commitment to the environment is demonstrated by our products' many environmental awards, won both through the use of more recycled materials and by becoming cleaner and more efficient. For information on Vauxhall's efforts to achieve an environmentally sustainable future, see www.vauxhall.co.uk/recycling

## Fleet Customer Services

Our dedicated support services for fleet managers includes factory demonstrators, a three-day test drive programme and information on whole life costs, company car taxation and finance. For further information please call **0870 010 0651**.

## Buying your car

GMAC offers one of the most comprehensive and competitive ranges of financing plans in the UK. Contact your local Vauxhall retailer for details or call the GMAC customer service centre on **0845 712 3444**.



## Sureguard protection

Sureguard Assistance offers the benefits of Vauxhall Assistance for three years from first registration, while Sureguard Warranty also provides a parts and labour warranty for high-mileage or long-term owners. For details contact your local Vauxhall retailer or call **0870 752 7020**.

## Specialist Mobility advice

Motability accredited Vauxhall retailers can provide special mobility help and advice. Blue badge holders are entitled to very favourable discounts on new vehicles. Contact your local Motability accredited Vauxhall retailer or **Freefone 0800 731 5267.** 

## Servicing and maintenance

The best way to maximise the performance and reliability of your Vauxhall is to have all routine servicing and maintenance carried out at one of around 400 Vauxhall retailers. To find your nearest retailer call **0845 600 1500**.

# In the event of an accident...

Vauxhall Accident Support helps keep you mobile following an accident. Benefits include scene-of-accident advice, message service, assistance with claims and vehicle recovery. For further details call **0800 010 304**.

## Vauxhall Insurance

Available for new and used Vauxhalls, a Vauxhall Insurance policy offers a unique package designed specifically for Vauxhall drivers. For a highly competitive quotation. call **0870 024 0240** or visit our website at **www.vauxhall.co.uk** 

## For more information...

For a brochure on any Vauxhall model (up to a maximum of three per caller) or location of your nearest Vauxhall retailer please Lo-call 0845 600 1500.

Alternatively, details can be found on our website at **www.vauxhall.co.uk** 





- 100 Rebate Points worth £100 when you use The GM Card for the first time
- Rebate Point saving is on top of any discount or offer negotiated with the Retailer
- Earn 3 Rebate Points (£3) for every £100 you spend

# Typical 14.9% APR variable

To apply call **0845 746 2777** or visit www.gmcard.co.uk.

The GM Platinum Card is issued by HFC Bank Limited and is available to persons aged 18 years or over and resident in the UK (or 21 and over in the Channel Islands) and is subject to status and conditions. Written quotations are available upon request from The GM Platinum Card. PO Box 3615. Birmingham B3 2RJ. The typical APR quoted is the rate for new customers. Rebate Points are earned on purchases using The GM Platinum Card. Rebate Points are not earned on Balance Transfers or Cash Advances. You earn money off a new Yauxhall/Saab by accumulating Rebate Points under the Rebate Points Programme. General Motors UK Limited is solely responsible for the operation of the Rebate Points Programme, which is subject to the Rebate Points Programme. Which will vary in amount in relation to different Vauxhall/Saab vehicle model lines and unlimited Partner Points. Rebate Points Programme, which will vary in amount in relation to different Vauxhall/Saab vehicle model lines and unlimited Partner Points and unlimited Partner Points are redeempable as discounts on a new Yauxhall/Saab vehicle and must be redeemed four years from the issue date. Rebate Points may not be redeemed by Motability Contract Hire customers. The GM Card is a trading name and style of both HFC Bank Limited and General Motors UK Limited. HFC Bank registered in England No. 1117305. Registered Office: North Street, Winkfield, Windsor, Berkshire SL4 4TD is authorised and regulated by the Financial Services Authority. *Member* HSBC **Group**, HFC Bank Limited is not a member of the same group of companies as General Motors UK Limited, Saab GB Limited or GMAC UK plc. General Motors UK Limited, Registered in England Notrs UK Limited. Registered in England Notrs UK Limited is not a member of the same group of companies as General Motors UK Limited. Registered in England Notrs UK Limited in the Saa GB Limited or GMAC UK plc. Ceneral Motors UK Limited. Registered in England Noter SUK Limited in England Noter SUK Limited in Cand. Registered in England Noter SUK Limite

Every effort has been made to ensure that the contents of this publication were accurate and up-to-date at the time of going to press (September 2008). Vauxhall vehicles are equipped with components manufactured by various General Motors operating units and outside suppliers. The Company reserves the right to alter specifications and withdraw products from sale without notice. Any such alterations will be notified to Vauxhall retailers at the earliest opportunity: please consult your local retailer for the latest information. The specifications detailed within this brochure are not necessarily applicable to alternative models such as Special Editions. Details of any specific or implied undertaking or representation. It is advisable to ensure that your motor insurance policy provides adequate cover for additional fitted options and accessories. As part of Vauxhall's policy of environmental chlorine Free pulps from specially farmed, sustainable timber resources. All rights reserved. No part of this publication may be reproduced in any form or by any means, without the prior written permission of General Motors UK Limited.

VM0808093 Published October 2008 (BMB/Graymatter) General Motors UK Limited, Luton LU1 3YT



VM0808093